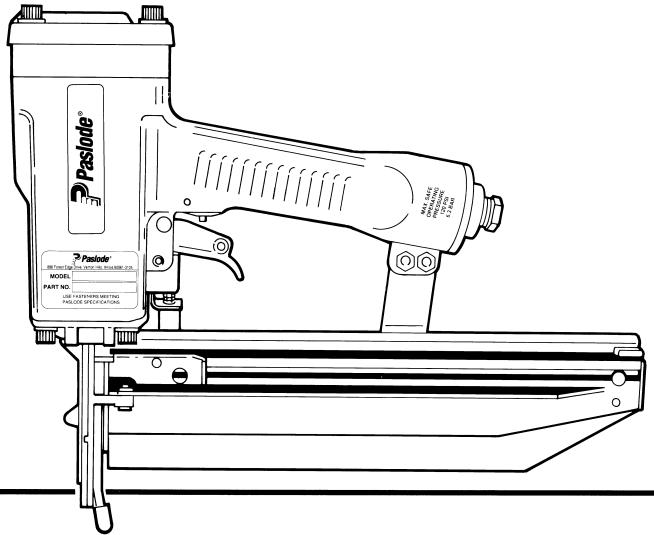


MODEL 3250 /65-F14 MODEL 3250/65 F14Q **FINISH NAILERS**



TOOL SCHEMATIC AND PARTS

IMPORTANT! DO NOT DESTROY

Always refer to safety and maintenance manual #403606 for detailed information on this tool. It is the customer's responsibility to have all operators and service personnel read and understand this information.

PARTS LEGEND

3250/65 F14, 404370

				<u> </u>			
1	404229	4	Socket Head Capscrew, 1/4-20 x 2-1/4"	46	004502	2	Socket Head Capscrew, #10-32 x 5/8"
→ 2	002187	4	Lock Washer, 1/4"	47	403746	1	Rail Bracket Assembly
3	404242	1	Cap, Diffuser	48	402731	1	Logo-Rail
▲ 4	006310	1	Socket Head Capscrew, #6-32 x 1/2"	49	092037	2	Lock Nut, #10 - 32
6	402705	1	Сар	50	404054	1	Seal Main Valve
7	402717	1	Conical Spring	51	404289	1	Bracket, Work Contacting Element
*8	404230	1	Retaining Ring	*52	402738	1	Spring, Work Contacting Element
*9	091537	1	"O" Ring, Main Valve Assembly	53	403719	1	Interm. Work Contacting Element Assembly
10	404122	1	Upper Valve Piston	→ 54	004224	4	Socket Head Capscrew, #10 - 32 x 3/8"
11	404055	1	Post, Main Valve	→ 55	403716	2	Socket Head Capscrew #10 - 32 x 5/16"
*12	404256	1	"O" Ring, Main Valve Post	56	402629	2	Hardened Washer
*13	402723	1	"O" Ring, Piston	57	405076	1	Spring, Front Guide Latch
14	403563	1	Piston	58	403712	1	Front Guide Latch Assembly
15	403582	1	Jam Nut	59	403724	1	Rail Cover Assembly
*16	404369	1	Driver Blade	60	403708	1	Negator Assembly
17	402725	1	Seal, Sleeve	61	403710	1	Roller, Negator
18	405246	1	Sleeve	62	403702	2	Wear Strip
*19	402728	1	"O" Ring, Sleeve	63	404375	1	Rail Assembly (includes spacer and rivet)
*20	402729	1	"O" Ring, Sleeve	64	404627	1	Work Contacting Element
21	403854	1	Retaining Bumper	65	404671	1	Тір
*22	403853	1	Bumper	66	404374	1	Follower Assembly
23	404371	1	Lower Seal	67	403711	1	Latch Pin, Follower
*24	402707	1	Gasket, Cap	68	091536	1	Spring, Follower Latch Pin
25	402701	1	Housing	69	403713	1	Retaining Ring
→ 26	404939	2	Logo, Housing	70	404243	4	Spacer
→ 27	500691	1	Nameplate	71	091447	4	Flat Washer
28	402708	1	Gasket, Flange	72	404274	1	Washer
29	402706	1	Flange	73	403812	2	Flat Washer
▲ 30	091545	4	Socket Head Capscrew, 1/4-20 x 7/8"	74	009397	2	Capscrew #10-24 x 1/2"
31	405144	1	Trigger	**75	500458	1	Warning Label
32	402079	1	Pin, Trigger	*77	090927	1	"O" Ring, Main Valve Assembly
33	404325	1	Stop Nut	*78	092775	1	"O" Ring, Main Valve Assembly
34	026133	2	Roll Pin, 1/8" Dia. x 1" Lg.	*79	092773	1	"O" Ring, Main Valve Assembly
35	402730	1	Pivot Pin, Front Guide	80	404056	1	Lower Valve Piston
36	404698	2	Roll Pin Assembly	81	405147	1	Lever, Trigger
37	403969	1	Front Guide	82	005849	1	Roll Pin
38	403968	1	Back Plate	83	401988	1	Spring, Rail Cover
39	401958	1	Valve Body	84	094295	1	"O" Ring, Follower
*40	092174	1	"O" Ring, Valve Body	85	404376	1	Spacer
41	097746	1	Valve Pin	86	404372	1	Rivet
42	097748	1	Spring, Valve Pin	→ 87			
*43	091591	1	"O" Ring, End Plug	88	405243	1	Flange, Sleeve
▲ 44	401940	1	End Plug	89	091966	1	"O" Ring
45	091622	1	Reducing Pipe Bushing	90	500488	1	Grip, Handle
-			0 1 0				

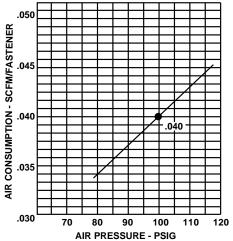
* Denotes normal wear items

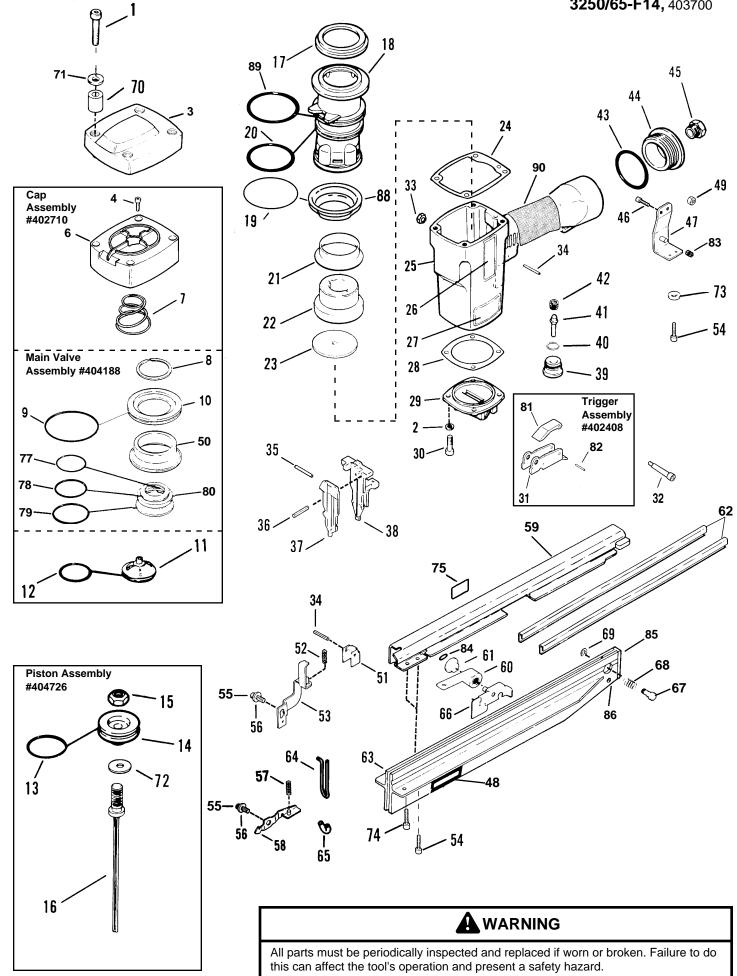
** Make sure Warning Label (500458) is properly affixed. Replace if necessary. Label available at no charge through Service Department.

▲ Apply Loctite 242 (Blue)

➔ Denotes New Change

AIR CONSUMPTION CHART





ACCESSORIES

Lubricants and Loctite Chemplex 710 Lubricant 1 lb. Lubricating Oil 8 oz. Lubricating Oil with Antifreeze Loctite 242 (Blue) 1 oz.	Part No. 403734 Part No. 219026 Part No. 219090 Part No. 093500
Back Plate Insert This insert accommodates 1 1/4" and shorter finish nails. Also prevents nails from tumbling and jamming.	Part No. 1X1210
Repair Kit This kit repairs all air leaks except for the trigger valve.	Part No. 219222
Trigger Valve Repair Kit This kit repairs all trigger valve air leaks.	Part No. 219224
Universal Belt Hook Attaches to cap of tool enabling you to carry tool on belt holder (offered below). Belt Hook Holder Attaches to work belt and carries tool using the above belt hook.	Part No. 219017 Part No. 219028
Safety Glasses Clear Tinted	Part No. 402510 Part No. 402512
Degreaser Cleaner Ideal cleaner for all Paslode tools.	Part No. 219086
Sequential Operating Kit	

This special attachment is designed forsequential operation. The operatormust depress and hold the work contacting element against the worksurface before pulling the trigger. This sequence must be repeated each time the tool drives a fastener.

Remote Fire Valve

This valve via a positive air signal allows a machine mounted tool to be operated from an automatic air valve or foot pedal system.

SAFETY INSTRUCTIONS

WEAR EYE AND HEARING PROTECTION



protection devices, including side shields when operating or working in the vicinity of a tool.

Part No. 1X0713

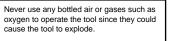
Part No. 406006

DO NOT EXCEED MAXIMUM **RECOMMENDED AIR PRESSURE**

Operate the tool using only the recommended air pressure. Do not exceed the maximum air pressure marked on the tool. Be sure the air pressure gauge is operating properly and check it at least twice a day.



Always wear hearing protection and eye



Printed in U.S.A. © 1998, Illinois Tool Works, Inc.



An Illinois Tool Works Company 888 Forest Edge Dr. Vernon Hills, Illinois 60061

403618-8 7/98